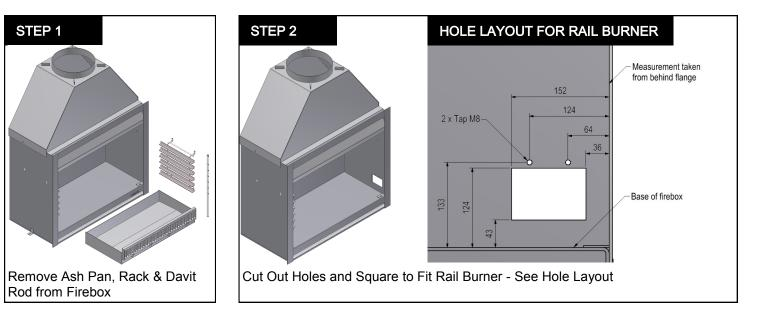


## Fitment of Rail Burner into Nouveau Firebox



### STEP 3

Put Ash Pan & Davit Rod Back In Firebox

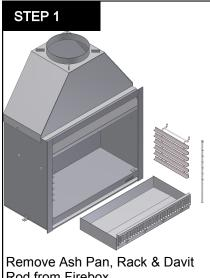
### STEP 4

Fit Gas Rail Burner into Firebox

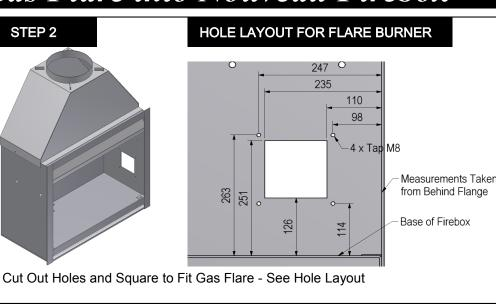
STEP 5

Put Rack Back in Firebox

# Fitment of Gas Flare into Nouveau Firebox



Rod from Firebox



### STEP 3

Put Ash Pan & Davit Rod Back In Firebox

| STEP 4 |
|--------|

Fit Gas Flare into Firebox

### STEP 5

Put Rack Back in Firebox

Due to continued product improvement, Warmington Ind LTD reserves the right to change product specifications without prior notification.